

# IK4A (with ONDA technology)

CONTACTLESS MAGNETOSTRICTIVE LINEAR POSITION
TRANSDUCER (ANALOG OUTPUT)



#### Main characteristics

- ONDA technology
- · Optimized mechanical structure
- Strokes from 50 to 4000 mm
- Wide range of connectors for the electrical connection
- Rod, nipple, exagonal flange AISI 316
- Work temperature: -30°...+75°C
- Resistance to vibrations (DIN IEC68T2/6 12g)
- Power supply 24Vdc ± 20%
- Protection IP67

Contactless linear position transducer with ONDA magnetostrictive technology.

The analog interface, available with various output ranges in voltage or in current, guarantees simpler installation and easier adaptation to existing systems.

The absence of electrical contact on the cursor eliminates all wear and guarantees almost unlimited life.

The IK4 mechanical structure introduces some innovations for using in-cylinder, including free rotation of the connector head.

## **TECHNICAL DATA**

Model	from 50 to 4000 mm				
Measurements	displacement				
Position read sampling time (typical)	From 0,5 ms to 3 ms (depending on stroke)				
Shock test DIN IEC68T2-27	100g - 11ms - single shock				
Vibration DIN IEC68T2-6	12g / 102000Hz				
Displacement speed	≤ 10 m/s				
Max. acceleration	≤ 100 m/s² displacement				
Resolution	16 bit (max noise 5 mVpp)				
Cursor	Floating separate cursor				
Working temperature	-30+75°C				
Storage temperature	-40+100°C				
Coefficient of temperature	≤ 0,01% F.S./°C				
Protection	IP67				
Operative pressure	350 bar (peak max. 500 bar)				

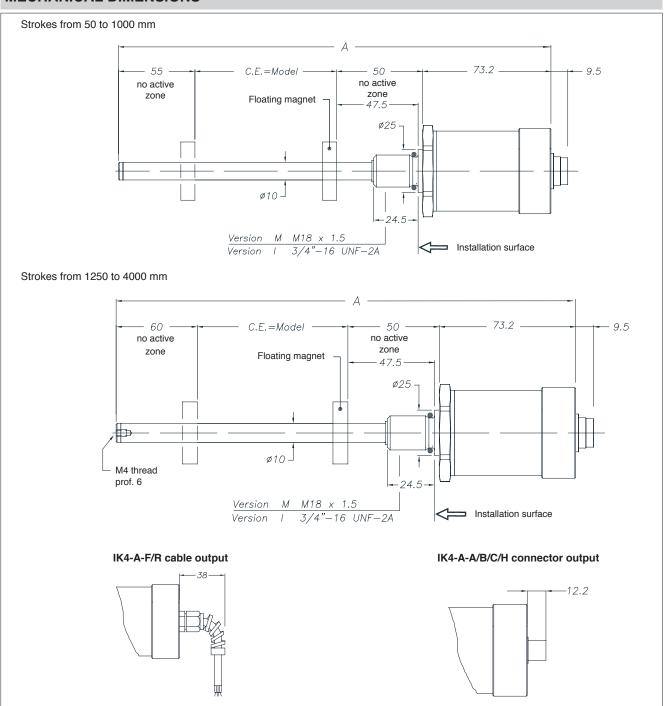
## **ELECTRICAL DATA**

Output signal	010V (A)	420mA (E) 020mA (G)				
Nominal power supply	24 Vdc ±20%	24 Vdc ±20%				
Max. power ripple	1Vpp	1Vpp				
Max. consumption	70mA	90mA				
Load on output	5kΩ	< 500Ω				
Max. output noise	< 5mVpp	< 5mVpp				
Max. output value	12V	30mA				
Alarm output value	10.5V	21mA				
Electrical isolation	500V (*)	500V (*)				
Protection against polarity inversion	Yes	Yes				
Protection against overvoltage	Yes	Yes				
Protection against power supply on output	Yes	Yes				
(*) Using voltage suppressor 30V 0,4J						

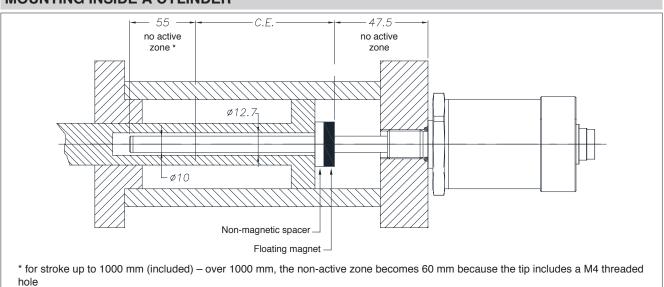
# **ELECTRICAL / MECHANICAL DATA**

Model		50	100	130	150	200	400	450	500	600	700	750	800	900	1250	1500	1750	2000	2250	2500	2750	3000	3250	3500
		225	300				1000																3750	4000
Sampling time	ms			0,5				1			1,5 2			;	3									
Dimensions Max. (A)	mm		Model +178,2						Model +183,2															
Electrical stroke	mm		Model																					
Independent linearity			≤±0,02% FS (min±0,060 mm)																					
Repeatibility	mm		< 0,01																					
Hysteresis	mm		< 0,01																					

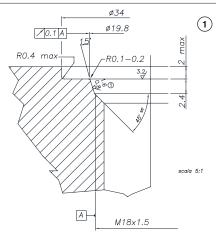
# **MECHANICAL DIMENSIONS**



# **MOUNTING INSIDE A CYLINDER**



# **INSTALLATION INSIDE A CYLINDER**



# THREAD M18x1,5

The sealing surface must be free from scratches longitudinal or spiral

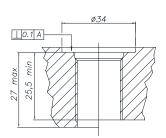
Ro 1.6  $\mu m$  for sealing with NON-pulsating pressure Ro 0.8  $\mu m$  for seals with pulsating pressure

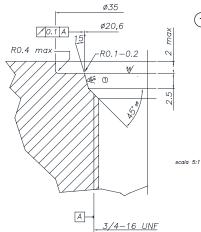
#### Suggested o-ring:

 PARKER
 6-349 15,4x2,1

 Material:
 Viton 90° Shore-A

 Mixes:
 PARKER N552-90





## 1 THREAD 3/4"-16UNF

The sealing surface must be free from scratches longitudinal or spiral

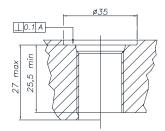
Ro 1.6  $\mu m$  for sealing with NON-pulsating pressure Ro 0.8  $\mu m$  for seals with pulsating pressure

#### Suggested o-ring:

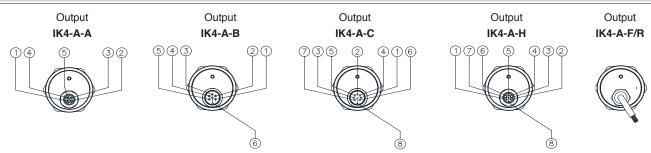
PARKER 3-908 16,36x2,21

Material: Viton 90° Shore-A

Mixes: PARKER N552-90

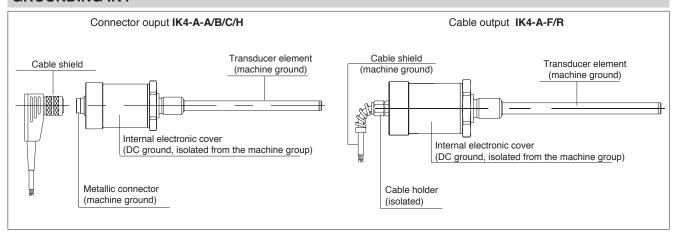


# **ELECTRICAL CONNECTIONS**

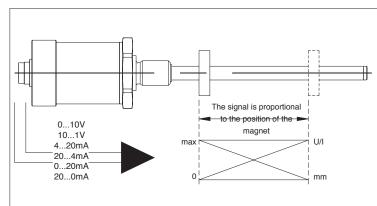


		CONNECTORS				OPTIONAL CABLES			
Function	IK4-A-A	IK4-A-B	IK4-A-C	IK4-A-H	IK4-A-F/R	CAV00_	CAV01_/CAV02_		
	5 pin M12	6 pin M16	8 pin M16	8 pin M12	Standard cables	Pre-assembled cable 8 pin IK4A-H	Pre-assembled cable 5 pin IK4A-		
Output 1 (position) 010V 420mA 020mA	1	1	5 (1*)	5	Grey	Green	Brown		
GND Output 1 (0V)	2	2	2	1	Pink	Yellow	White		
Output 2 (inverse position) 100V 204mA 200mA	3	3	3	3	Yellow	Pink	Blue		
GND Output 2 (0V)	2	4	6	2	Green	Grey	White		
Power supply +	5	5	7	7	Brown	Brown	Grey		
Power supply GND	4	6	8	6	White	Blue	Black		
n.c.	-	-	4	4	-	Red	-		
n.c.	-	-	1 (*5)	8	_	White	_		

#### **GROUNDING IK4**



#### **ANALOG OUTPUT**

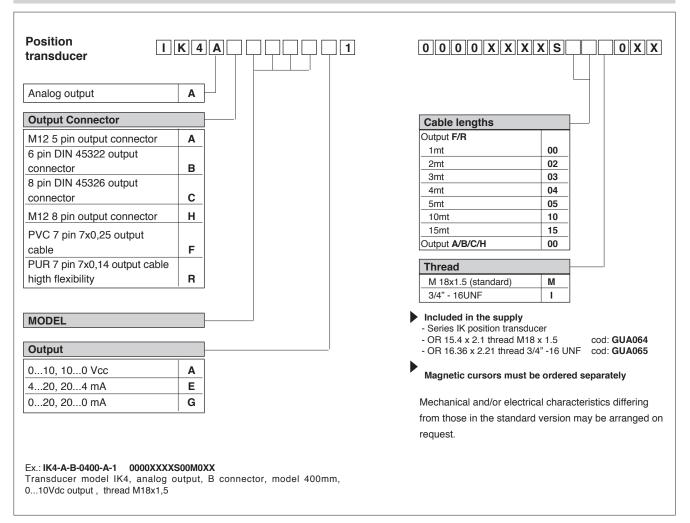


The magnetostrictive transducers of the IK4A series supply a direct analogue output in voltage (0...10Vdc) and current (4...20mA and 0...20mA).


All the outputs can have reverse action (10...0Vdc; 20...4ma; 20...0mA).

The outputs are direct, no signal conditioning is required if they are interfaced with a controller or measuring instrument.

## ORDER CODE



#### **FLOATING CURSOR**



The PCUR022 is supplied with: | The PCUR023 is supplied with:

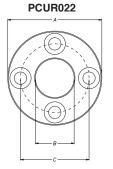
Nº 8 Brass nuts M4

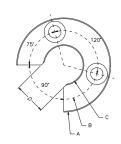
N° 8 Brass washers D4 N° 4 Brass screws M4x25

Nº 4 Brass nuts M4 Nº 4 Brass washers D4 N° 2 Brass screws M4x25

Dimensions	Α	В	С	D	Thickness
PCUR022	32.8	13.5	23.9	-	
PCUR023	32.8	13.5	23.9	11	7.9
PCUR024	25.4	13.5		-	

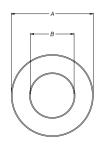
Model		PCUR026	PCUR027		
Length A	mm	52.4			
Diameter B (hole)	mm	12	15		
Diameter C	mm	44			
Material		AISI 316			

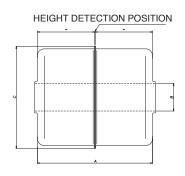




PCUR023







Note: PCUR026 and PCUR027 is supplied with kit PKIT036 for floating cursor for liquids.

Cable camp

for ø6.5 cable

# **OPTIONAL CONNECTORS (to order separately)**

For IK4-A-A and IK4-A-H, M12 thread connector

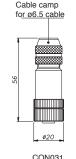
CON031 and CON041 for 5 pin output (IK4-A-A) CON035 and CON042 for 8 pin output (IK4-A-H)

For IK4-A-B and IK4-A-C, M16 thread connector

CON021, CON022 and CON023 for 6 pin output (IK4-A-B)

CON026, CON027 and CON028 for 8 pin output (IK4-A-C)

Connector extraction length 10mm



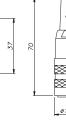
IP67 - IEC 48B

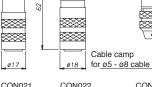


CON042

IP67

ø20





CON027

IP67 - EMC

Cable camp

for ø6 - ø8 cable

CON023 CON028 IP67 - EMC

#### **OPTIONAL OUTPUT CABLES (to order separately)**

For IK4-A-A, cable with connector (straight or 90°) with M12 thread

Lenght "L"		CODE				
Lengin	_	Straight cable	Cable to 90°			
2	mt	CAV011	CAV021			
5	mt	CAV012	CAV022			
10	mt	CAV013	CAV023			
15	mt	CAV015	CAV024			

For IK4-A-H, cable with connector (straight or 90°) with M12 thread

CON026

IP40 - EMC

Lenght "	<b>4</b> "	co	DDE
Lengin L		Straight cable	Cable to 90°
2	mt	CAV002	CAV005
5	mt	CAV003	CAV006
10	mt	CAV004	CAV007
15	mt	CAV009	CAV008

#### **ACCESSORIES** (to order separately)

Non-magnetic spacer for mounting PCUR022 cursor

**CUR022** 

Sensors are manufactured in compliance with:

- EMC 2014/30/EU compatibility directive
- RoHS 2011/65/EU directive

Electrical installation requirements and Conformity certificate are available on our web site: www.gefran.com

GEFRAN spa reserved the right to make aesthetic or functional changes at any time and without notice.

**GEFRAN** spa

via Sebina, 74 25050 PROVAGLIO D'ISEO (BS) - ITALIA ph. 0309888.1 - fax. 0309839063 http://www.gefran.com

