TC LOAD CELL FOR TENSION/COMPRESSION APPLICATIONS



TECHNICAL DATA

GEFRAN

Accuracy	0,2%
Nominal full scale load (Ln)	10020.000 Kg
Nominal output at FSO	2mV/V
Output tolerance at Ln	<± 0,2% FSO
Combined errors: Non linearity Histeresis, Repeatibility	< ± 0,2% FSO
Creep (after 30 min. at Ln)	< ± 0,06% FSO
Zero load out of balance signa	l < ± 1% FSO
Calibration signal *	80%FSO ± 1%
Thermal drift in Compensated Compensitivities Compensities Compensitie	< ± 0,01% FSO°C
Nominal input resistance	700 Ohm
Nominal output resistance	700 Ohm
Isolation resistance	> 10 GOhm
Nominal supply voltage	10 V
Maximum supply voltage	15 V
Compensated temperature ran	ge -10+50°C
Maximum temperature range	-20+60°C
Storage temperature range	-30+80°C
Permitted static load	130% Ln
Permitted dinamic load	100% Ln
Maximum applicable load	150% Ln
Rupture load	> 300% Ln
Maximum elastic deformation a	t Ln < 0,2 mm
Grade of protection (DIN40050)	Cable IP67 Connector IP65
Electr. connections: Connector Screened of	xable VPT02A10-6PT2 6x0,25 / 5 m.
Elastic element material	Stainless steel
* The exact value is indicate	ed on the instrument nameplate.

Main features

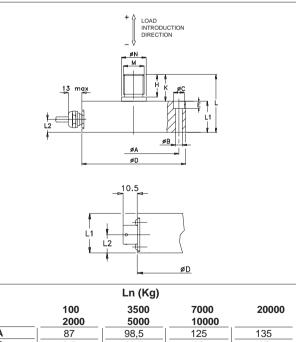
- Range of measurement: from100 to 20.000 Kg
- Accuracy class: 0,2%
- All stainless steel construction
- Corrosion resistant
- Internally generated calibration signal
- Grade of protection: IP67 (DIN 40050)

TC series load cells are strain gauge transducers used to measure loads in static and dynamic applications, in tension (positive signal of output) and compression (negaitive signal of output), with high accuracy (industrial weighing, laboratory testing, automation, etc).

The TC series is machined from a single block of metal, so the primary sensing element, the mountings and the case contain no welds allowing smaller dimensions and an enhanced grade of protection.

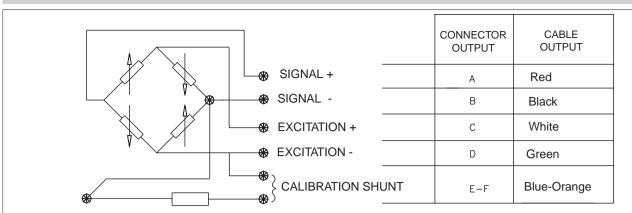
The configuration of the point of measurement, with 8 strain gauges, reduces errors caused by imperfect application of the load.Typical applications of load cells connected in parallel are: silos, hoppers, large weighing platforms, and with suitable accessories, suspended loads. The stainless steel construction is suitable for use in aggressive environments in the chemical and petrochemical industries.

MECHANICAL DIMENSIONS



	2000	5000	10000		
øΑ	87	98,5	125	135	
øΒ	6,5	10,5	13	17	
øC	10,5	16,5	19	25	
øD	100	120	155	170	
E	6	10	12,5	21	
Н	21	33,6	45	65	
K	25	37,6	50	70	
L	55	67,6	90	131	
L1	30	30	40	61	
L2	13,5	13,5	20	27	
М	M20x1,5	M24x2	M39x3	M52x3	
øN	24	30	45	55	
wires	6xM6	6xM10	8xM12	8xM16	

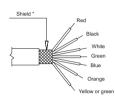
ELECTRICAL CONNECTIONS



NB.: The output signal is positive for traction loads and for calibration, and negative for compression loads.

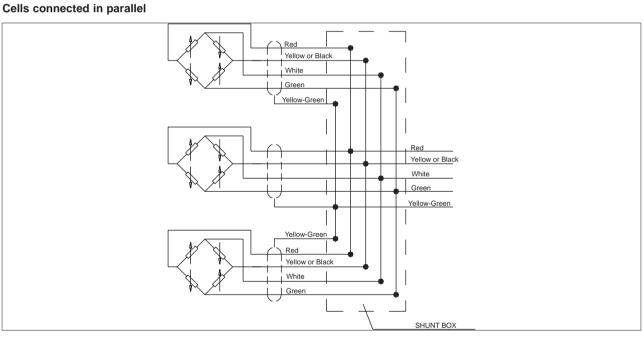


If the transducer is supplied complete with prewired connection cable, the colour code is that indicated in the table.



6x0.25 Screened cable

* The screen is isolated from the transducer body. It is recommended that the screen is connected to ground at the instrument end.



In systems that use several cells, the parallel connection automatically sums the loads on each individual cell. Using this method of measurement, the maximum load will be the sum of the loads on the individual cells and the sensitivity will be the average value of these cells.

It is important that the user ensures that no cell is stessed beyond its maximum rating under any load condition.

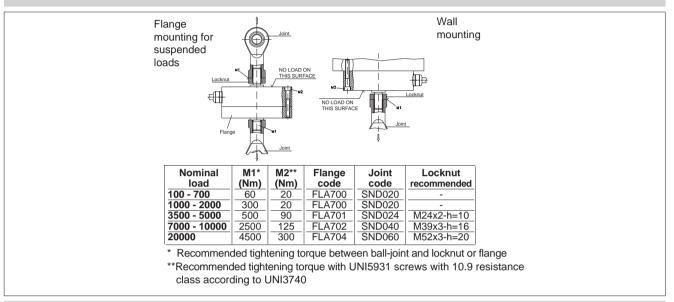
CONVERSION TABLE

	Kg	Ν	Lb
ľ	1	9.807	2.205
	0.102	1	0.225
	0.454	4.448	1

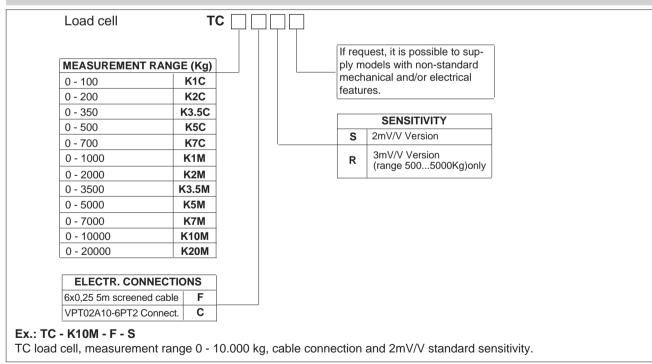
OPTIONAL ACCESSORIES

Female cable connector Grade of protection IP65	CON 300	Cable or	Cable colour code	
6-pin connector with 8m (25ft) cable	C08W	Conn. wires		
6-pin connector with 15m (50ft) cable	C15W	A	Red	
6-pin connector with 25m (75ft) cable	C25W	В	Black	
6-pin connector with 30m (100ft) cable	C30W	C	White	
	C30W	D	Green	
Other lengths	consult factory	E	Blue	
		F	Orange	
Flange and ball joint	see table			

APPLICATION NOTES



ORDER CODE



GEFRAN spa reserves the right to make any kind of design or functional modification at any moment without prior notice.



GEFRAN spa via Sebina, 74

25050 PROVAGLIO D'ISEO (BS) - ITALIA ph. 0309888.1 - fax. 0309839063 Internet: http://www.gefran.com