GEFRAN

IMPACT MELT PRESSURE TRANSMITTERS IE

SERIES AND PLc VERSION

4-20mA Output



The "IMPACT" series of Gefran, are pressure transmitters, without transmission fluid, for using in High temperature environment (350°C).

Medium pressure is transferred directly to the sensitive silicon element via a thick diaphragm.

Strain is transduced by a micro-worked silicon structure (MEMS).

The operating principle is piezoresistive.

"IMPACT" is Gefran's exclusive series of high-temperature pressure sensors that use the piezoresistive principle.

The main characteristic of "IMPACT" sensors is that they do not contain any transmission fluid.

The sensitive element, directly positioned behind the contact membrane, is realised in silicon through microprocessing techniques.

The micro structure includes the measurement membrane and piezoresistors.

The minimum deflection required by the sensitive element makes it possible to use very robust mechanics.

The process contact membrane can be up to 15 times thicker than the membrane used in traditional Melt sensors.

ADVANTAGES

- Total compatibility with the European RoHS Directive

- High strength
- Long life
- Working temperature: up to 350°C
- Excellent read stability over time
- Fast response time

MAIN FEATURES

- Pressure ranges: 0-100 to 0-1000 bar / 0-1500 to 0-15000 psi
- Accuracy: < ±0.25% FSO (H); < ±0.5% FSO (M)
- Standard threading 1/2-20UNF, M18x1.5
- · Other types of diaphragms are available on request
- Autozero function on board / external option
- 15-5 PH stainless steel diaphragm GTP+ coated

AUTOZERO FUNCTION

All signal variations in the absence of pressure can be eliminated by using the Autozero function.

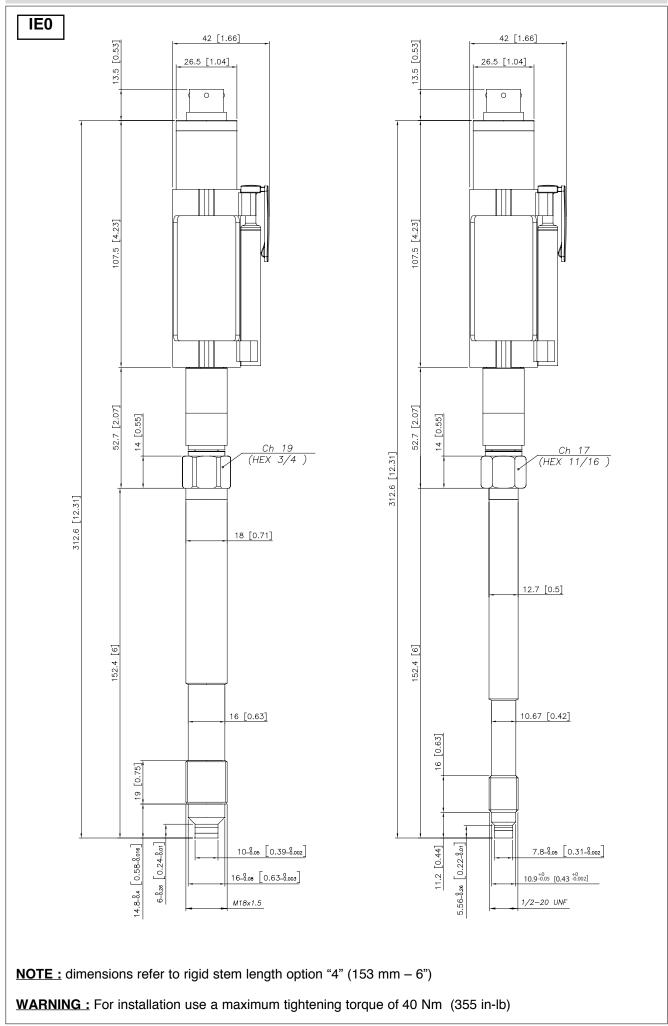
This function is activated by closing a magnetic contact located on the transmitter electronics or by an external contact.

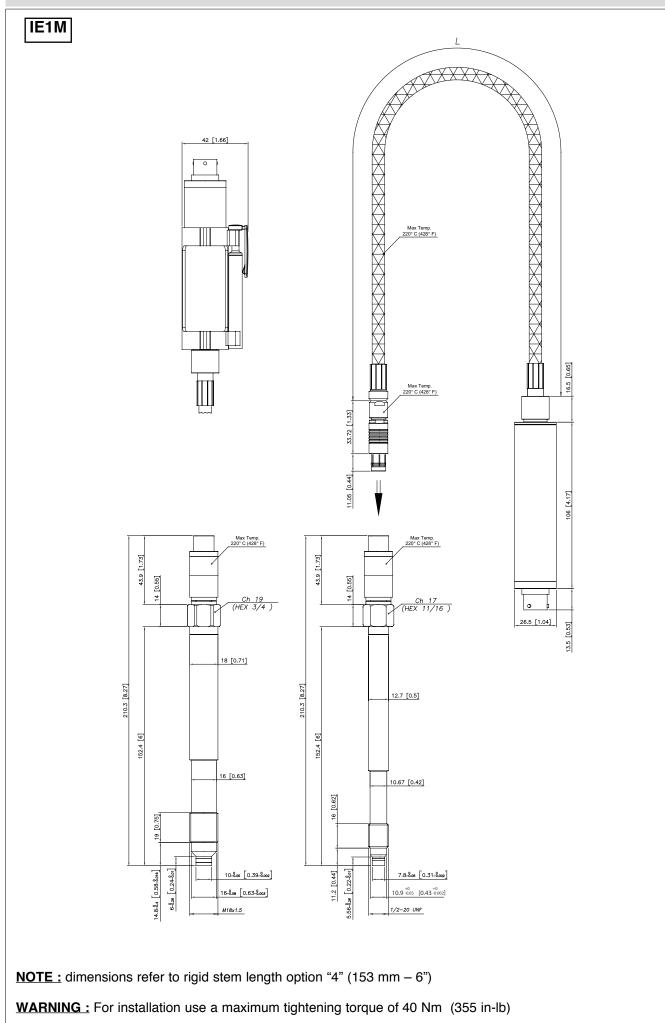
The procedure is allowed only at zero pressure. The Autozero function should be activated ONLY when the sensor is completely installed on the system.

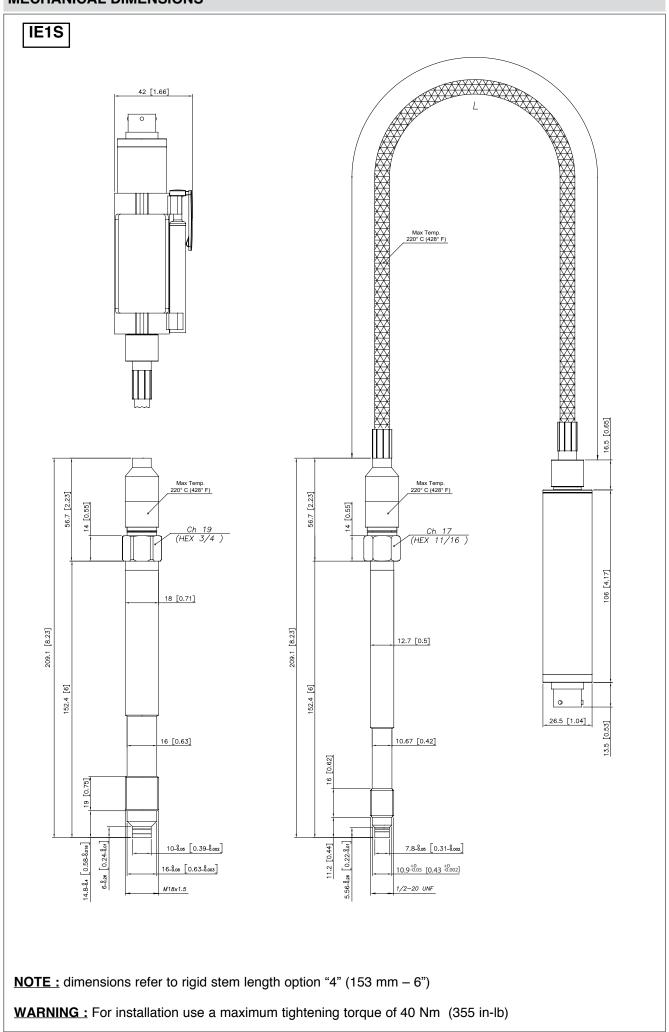
TECHNICAL SPECIFICATIONS

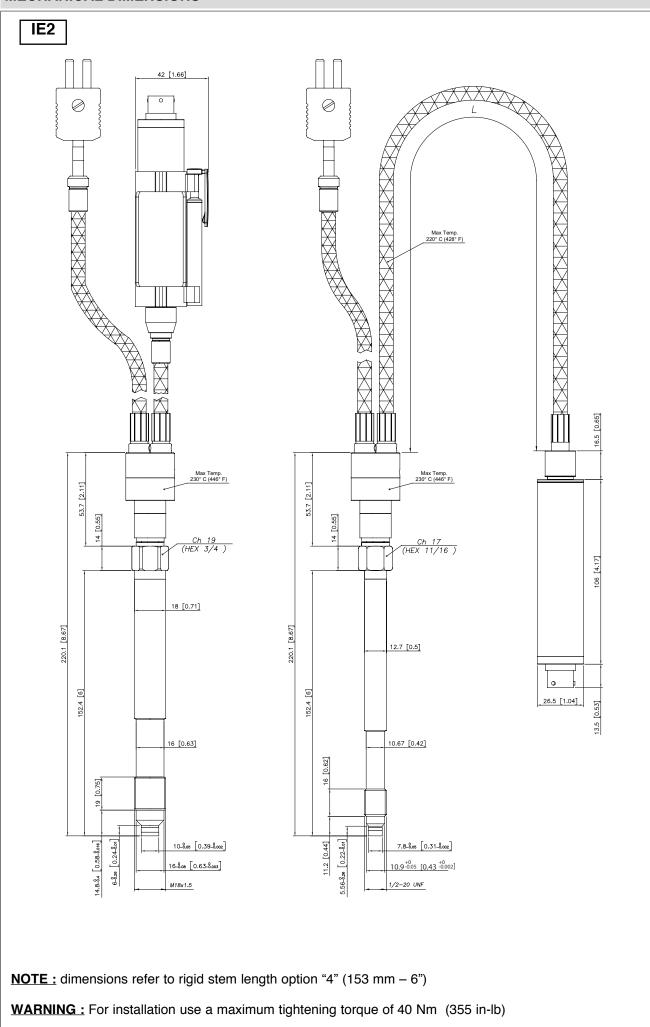
	1	
Accuracy (1)	H <±0.25%FSO M <±0.5%FSO	
Resolution	16 Bit	
Measurement range	0100 to 01000bar 01500 to 015000ps	
Maximum overpressure (without degrading performances)	1.5 x FS (maximum pressure 1200bar/17400psi)	
Measurement principle	Piezoresistive	
Power supply	1330Vdc	
Maximum current absorption	23 mA (40 mA with optional relay)	
Output signal Full Scale FSO	20mA	
Zero balance (tollerance ± 0.25% FSO)	4mA	
Zero signals adjustment (tollerance ± 0.25% FSO)	"Autozero" function	
Response time (1090% FSO)	8ms	
Output noise (RMS 10-400Hz)	< 0.025% FSO	
Calibration signal	80% FSO	
Supply reverse polarity protection	Yes	
Compensed temperature range housing	0+85°C	
Operating temperature range housing	-30+85°C	
Storage temperature range housing	-40+125°C	
Maximum diaphragm temperature	350°C / 660°F	
Zero signal variation due to process tem- perature variation in range (20-350°C)	<±1,2%FSO	
Span signal variation due to process tem- perature variation in range (20-350°C)	<±1%FSO	
Std contact diaphragm with process	15-5 PH GTP+	
Thermocouple (model IE2)	STD: type "J" (isolated junction) type "K" (on request)	
Protection degree (with 6-pole female connector)	IP65	
Electrical connection	Conn. 6-pin VPT07RA10-6PT (PT02A-10-6P) Conn. 8-pin (Binder) M16 DIN/EN45326 (09-0173-00-08)	

FSO = Full scale output (1) BFSL method (Best Fit Straight Line): includes combined effects of Non-Linearity, Hysteresis and Repeatability.









SELF DIAGNOSTICS

Below the conditions detected by the sensor self-diagnostics:

- · Cut cable / device non connected / broken power supply, output <3.6mA
- · Broken primary element / pin detachment, output >21mA
- Pressure above 200% of the span, output <3.6mA
- · Pressure below the -30% of the span related to the zero value, output <3.6mA
- · Voltage monitor in case of overvoltage/undervoltage/voltage variation in the electronics, output <3.6mA
- Program sequence error, output <3.6mA
- Overtemperature on the electronics, output <3.6mA
- Error on the primary element output or on the first amplification stage, output <3.6mA

OPTIONAL RELAY OUTPUT FOR EXCESS PRESSURE PROTECTION

Safety relay characteristics:

- · Activation threshold to be defined in the order code
- Rated carry current: 1A
- Rated voltage: 24Vdc ± 20%
- · Switch accuracy: 2 x sensor accuracy
- Hysteresis: 2% FSO

SUPPLY	OUTPUT RELAY STATUS		
OFF	-	OPEN	
ON	< X%fs	CLOSED	
ON	> X%fs	OPEN	
ON	output < 3,6mA	oma OPEN	
ON	output > 21mA	OPEN	

NAMUR COMPLIANCE

The sensors are tested according to Namur NE21 recommendations.

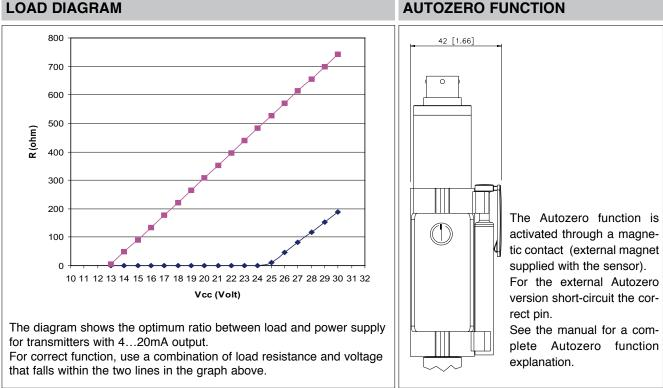
The same compatibility is valid for the NE43 Namur recommendation with the following sensor behaviour in case of breakdown:

- Cut cable: breakdown information as the signal is <3,6mA
- Device not connected: breakdown information as the signal is <3,6mA
- · Broken power-supply: breakdown information as the signal is <3,6mA
- or in case of performance problems:
 - · most common failures on primary sensors: the signal goes to>21mA

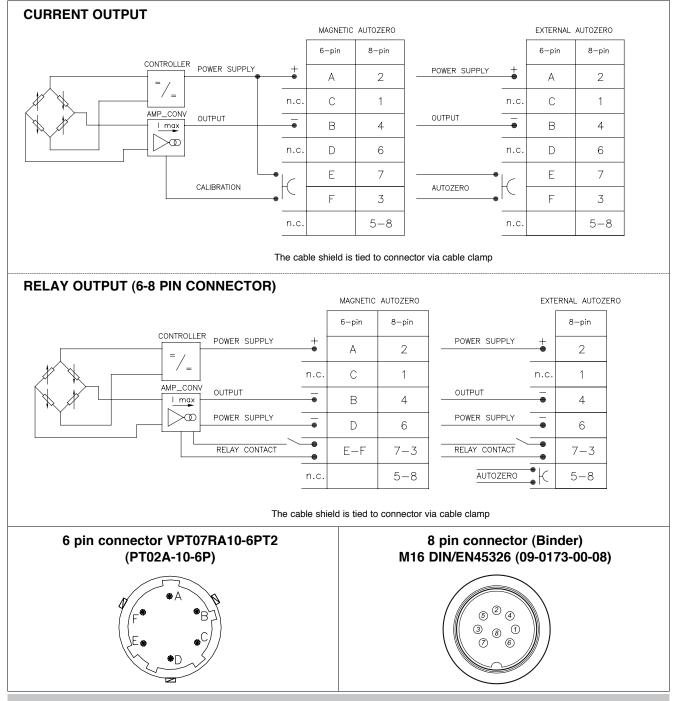
Note: in all the remaining situations, the output signal is always included between 3,6 and 21mA.

Recommendation: the error level set by the customer (e.g. maximum pressure value) has to be inside the nominal range

LOAD DIAGRAM



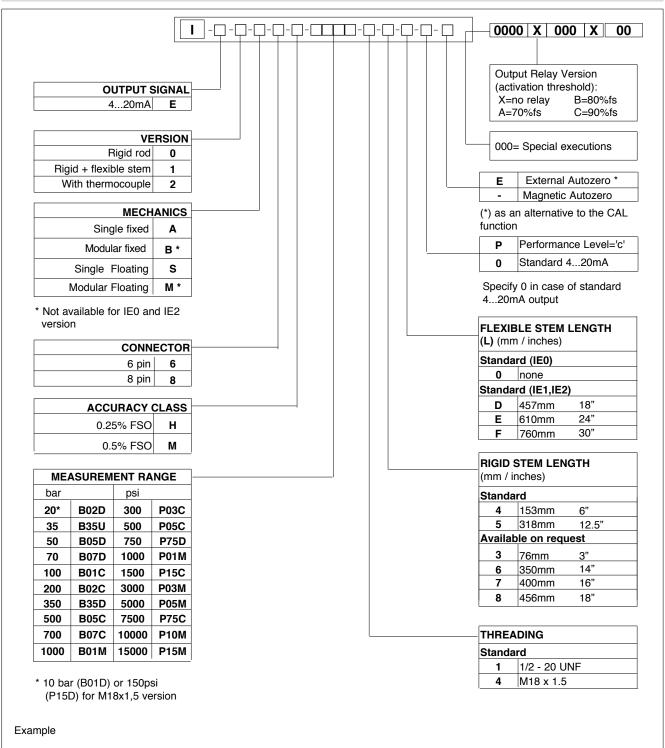
ELECTRICAL CONNECTIONS



ACCESSORIES

Connectors 6-pin female connector (IP65 protection degree)	CON300	Cable color code	
8-pin female connector (IP65 protection degree)	CON027	Conn.	Wire
Extension cables		A-2	Red
6-pin connector with 8m (25ft) cable	C08WLS C15WLS	B-4	Black
6-pin connector with 15m (50ft) cable 6-pin connector with 25m (75ft) cable	C25WLS	C-1	White
6-pin connector with 30m (100ft) cable	C30WLS	D-6	Green
8-pin connector with 8m (25ft) cable 8-pin connector with 15m (50ft) cable	C08WLS8 C15WLS8	E-7	Blue
8-pin connector with 25m (75ft) cable	C25WLS8	F-3	Orange
8-pin connector with 30m (100ft) cable	C30WLS8	_	-
Accessories		5	Grey
Mounting bracket	SF18	8	Pink
Dummy plug for 1/2-20UNF	SC12		
Dummy plug for M18x1.5	SC18		
Drill kit for 1/2-20UNF	KF12		
Drill kit for M18x1.5	KF18		
Cleaning kit for 1/2-20UNF	CT12		
Cleaning kit for M18x1.5	CT18		
Fixing pen clip	PKIT379		
Autozero pen	PKIT378		

ORDER CODE



IE1S-6-M-B07C-1-4-D-P

Melt pressure transducer without filling, 4...20mA output, 6-pin connector, 1/2-20 UNF threading, 700 bar pressure range, 0.5% precision level, 153 mm (6") rigid stem, 457 mm (18") flexible stem. Performance Level='c'.

Sensors are manufactured in compliance with:

- EMC compatibility directive

- RoHS directive

- Machinery directive

Electrical installation requirements and Conformity certificate are available on our web site: www.gefran.com

GEFRAN reserves the right to make any kind of design or functional modification at any moment without prior notice



GEFRAN spa via Sebina, 74 25050 PROVAGLIO D'ISEO (BS) - ITALIA tel. 0309888.1 - fax. 0309839063 Internet: http://www.gefran.com