
# **GEFRAN**

## IMPACT MELT PRESSURE TRANSMITTERS

## IN SERIES

# Voltage Output



without transmission fluid, for using in High temperature environment (350°C).

Medium pressure is transferred directly to the sensitive

The "IMPACT" series of Gefran, are pressure transmitters,

Medium pressure is transferred directly to the sensitive silicon element via a thick diaphragm.

Strain is transduced by a micro-worked silicon structure (MEMS).

The operating principle is piezoresistive.

"IMPACT" is Gefran's exclusive series of high-temperature pressure sensors that use the piezoresistive principle.

The main characteristic of "IMPACT" sensors is that they do not contain any transmission fluid.

The sensitive element, directly positioned behind the contact membrane, is realised in silicon through microprocessing techniques.

The micro structure includes the measurement membrane and piezoresistors.

The minimum deflection required by the sensitive element makes it possible to use very robust mechanics.

The process contact membrane can be up to 15 times thicker than the membrane used in traditional Melt sensors.

#### **ADVANTAGES**

- Total compatibility with the European RoHS Directive
- High strength
- Long life
- Working temperature: up to 350°C
- Excellent read stability over time
- Fast response time

#### **MAIN FEATURES**

- · Pressure ranges:
  - 0-100 to 0-1000 bar / 0-1500 to 0-15000 psi
- Accuracy: < ±0.25% FSO (H); < ±0.5% FSO (M)</li>
- Standard threading 1/2-20UNF, M18x1.5; other versions on request
- · Other types of diaphragms are available on request
- Autozero function on board / external option
- · 15-5 PH stainless steel diaphragm GTP+ coated

#### **AUTOZERO FUNCTION**

All signal variations in the absence of pressure can be eliminated by using the Autozero function.

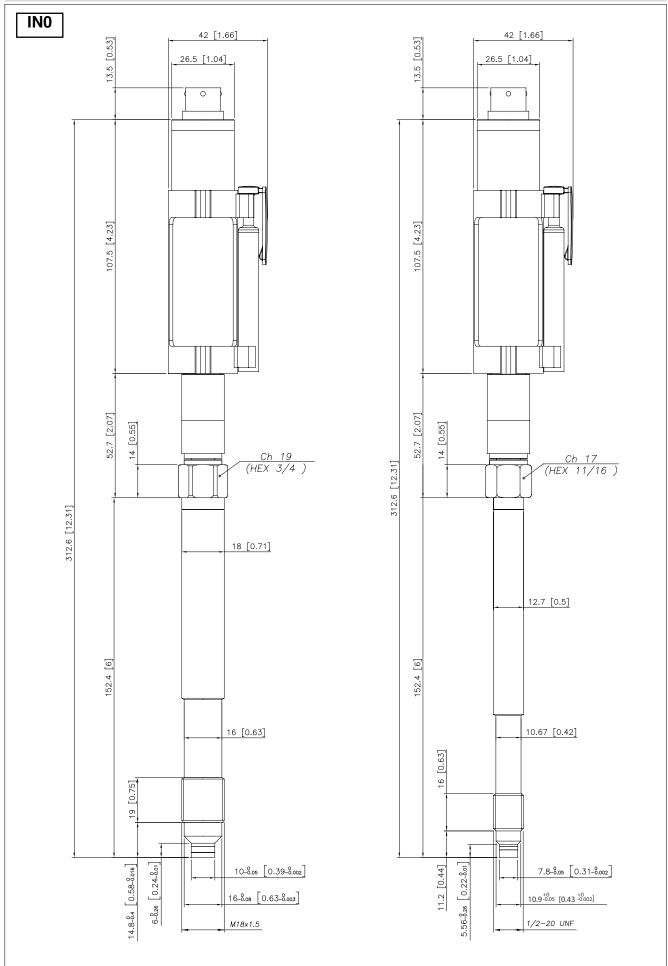
This function is activated by closing a magnetic contact located on the transmitter housing or by means of external autozero.

The procedure is permitted only with pressure at zero". The Autozero function should be activated ONLY when the sensor is completely installed on the system.

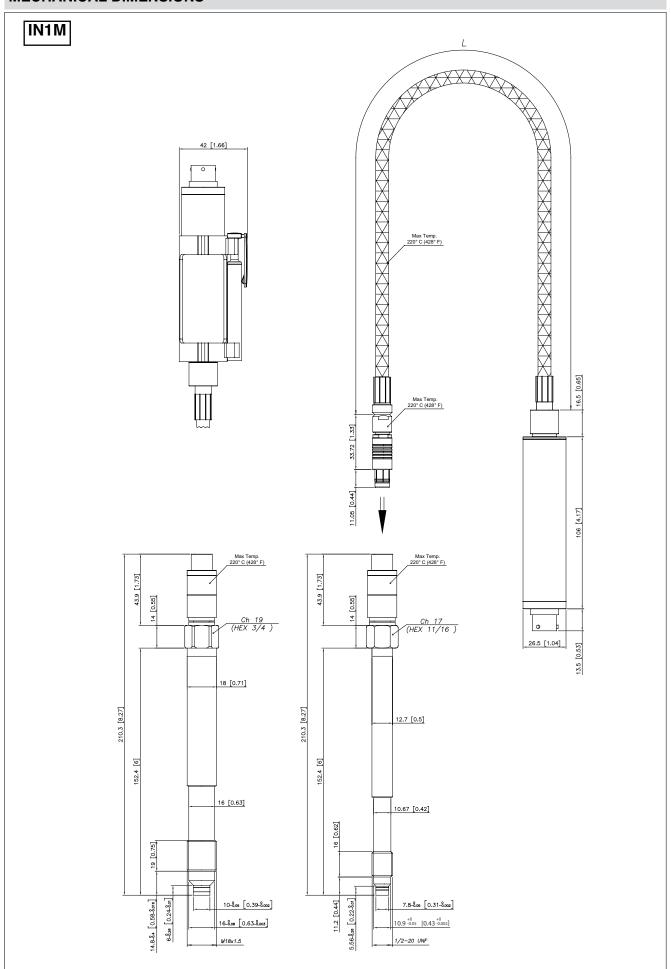
#### **TECHNICAL SPECIFICATIONS**

Accuracy (1)	H <±0.25%FSO M <±0.5%FSO	
Resolution	16 Bit	
Measurement range	0100 a 01000bar 01500 a 015000ps	
Maximum overpressure (without degrading performances)	1.5 x FS (pressure max 1200bar/17400psi)	
Measurement principle	Piezoresistivo	
Power supply	1530Vdc N, C, B, M,	
Maximum current absorption	25mA	
Insulation resistance (at 50Vdc)	>1000 MOhm	
Output signal Full Scale FSO	5Vdc (M) - 10Vdc (N) 5,1Vdc (B) - 10,1Vdc (C)	
Zero balance (tollerance ± 0.25% FSO)	0Vdc (M, N) 0.1Vdc (B, C)	
Zero signals adjustment (tollerance ± 0.25% FSO)	Autozero" function	
Maximum allowed load	1mA	
Response time (1090% FSO)	8ms	
Output noise (RMS 10-400Hz)	< 0.025% FSO	
Calibration signal	80% FSO	
Output shot circuit and supply reverse polarity protection	YES	
Supply from output protection	YES	
Compensed temperature range housing	0+85°C	
Operating temperature range housing	-30+85°C	
Storage temperature range housing	-40+125°C	
Maximum diaphragm temperature	350°C / 660°F	
Zero signal variation due to process temperature variation in range (20-350°C)	< ± 1,2%FSO	
Span signal variation due to process temperature variation in range (20-350°C)	<±1%FSO	
Std contact diaphragm with process	15-5 PH GTP+	
Thermocouple (Model IN2)	STD: Tipo "J" (isolated junction) Tipo "K" (on request)	
Protection degree (with 6-pole female connector)	IP65	
Electrical connection	Conn. 6-pin VPT07RA10-6PT (PT02A-10-6P)	

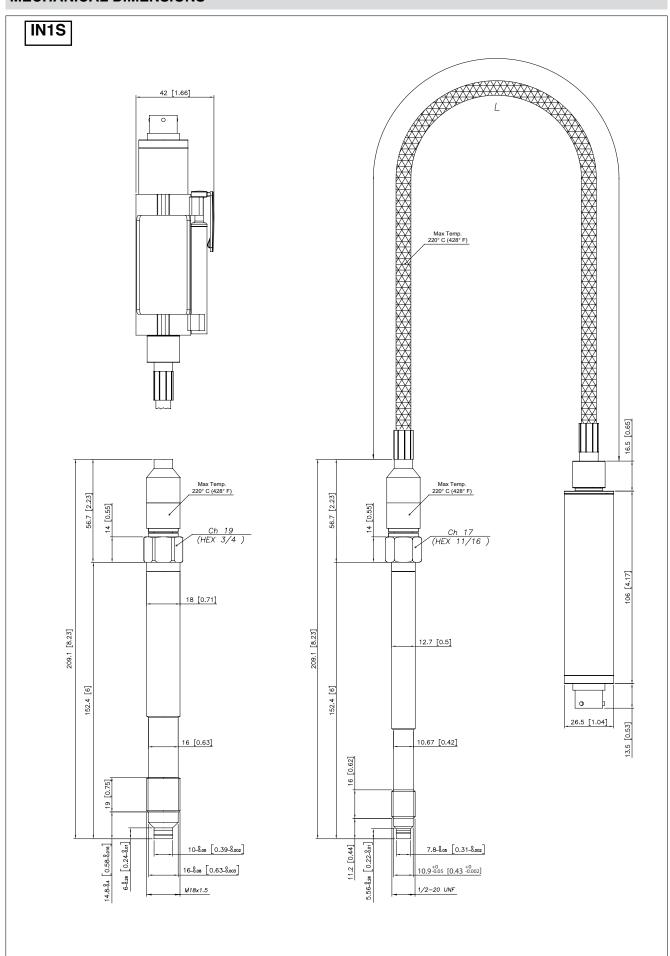
FSO = Full scale output (1) BFSL method (Best Fit Straight Line): includes combined effects of Non-Linearity, Hysteresis and Repeatability.



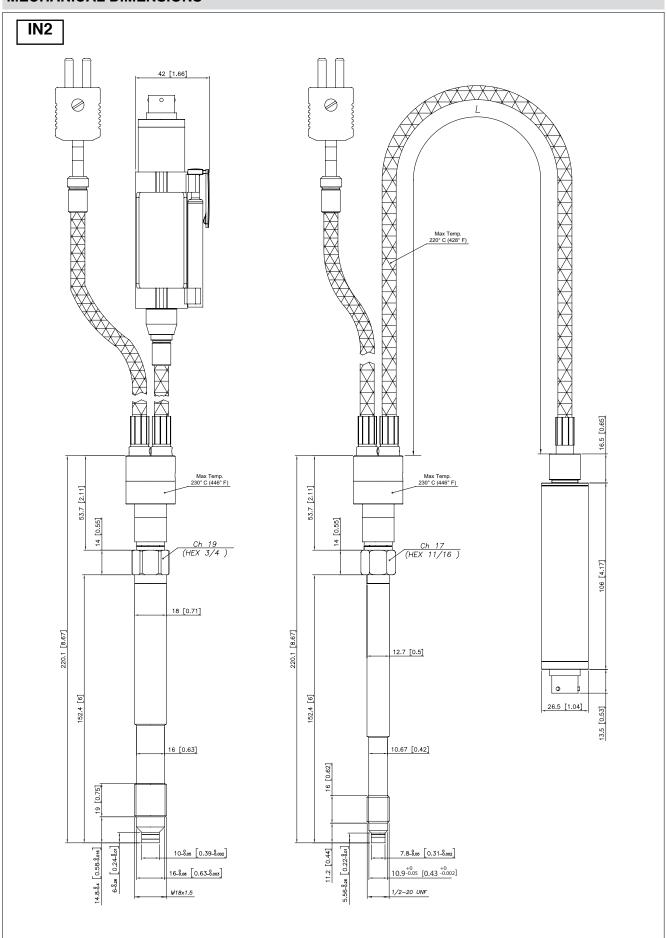
**NOTE**: dimensions refer to rigid stem length option "4" (153 mm - 6")



NOTE: dimensions refer to rigid stem length option "4" (153 mm - 6")

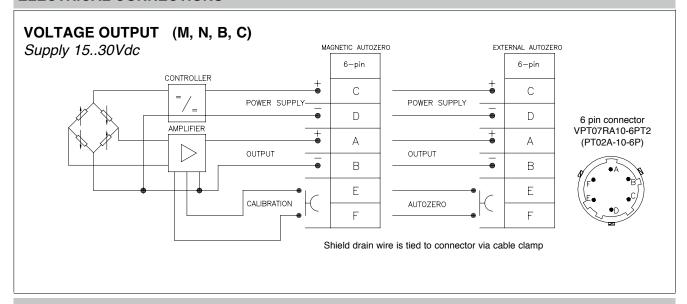


**NOTE**: dimensions refer to rigid stem length option "4" (153 mm - 6")

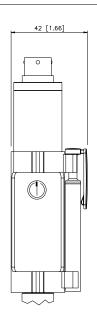


**NOTE**: dimensions refer to rigid stem length option "4" (153 mm - 6")

## **ELECTRICAL CONNECTIONS**



#### **AUTOZERO FUNCTION**



The Autozero function is activated through a magnetic contact (external magnet supplied with the sensor).

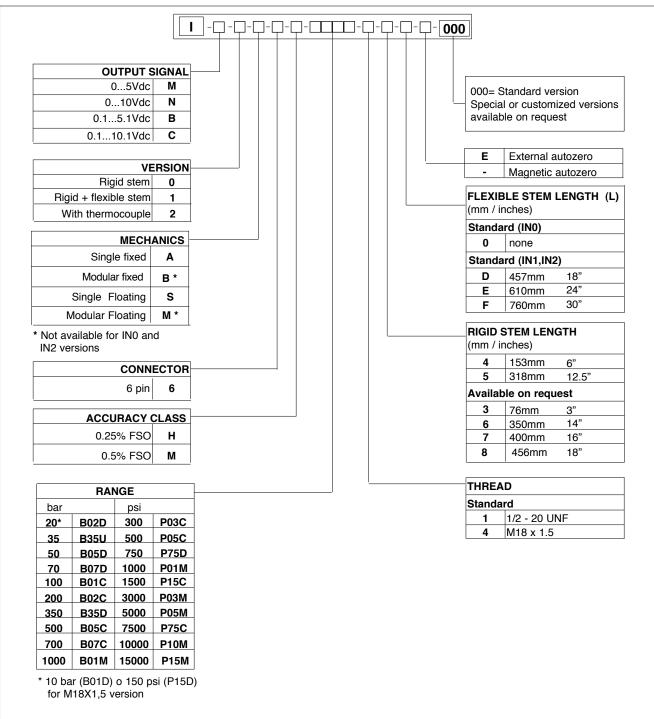
For the external Autozero version short-circuit the correct pin.

See the manual for a complete Autozero function explanation.

## **ACCESSORIES**

Connectors 6-pin female connector (IP65 protection degree)	CON300	Cable c	Cable color code	
		Conn.	Wire	
Extension cables		Α	Red	
6-pin connector with 8m (25ft) cable	C08WLS	В	Black	
6-pin connector with 15m (50ft) cable	C15WLS	C	White	
6-pin connector with 25m (75ft) cable	C25WLS	D	Green	
6-pin connector with 30m (100ft) cable	C30WLS	E	Blue	
		F	Orange	
Other lengths	on request			
Accessories				
Mounting bracket	SF18			
Dummy plug for 1/2-20UNF	SC12			
Dummy plug for M18x1.5	SC18			
Drill kit for 1/2-20UNF	KF12			
Drill kit for M18x1.5	KF18			
Cleaning kit for 1/2-20UNF	CT12			
Objective Little AMAG A F	CT18			
Cleaning kit for M18x1.5				
Fixing pen clip	PKIT309			

#### **ORDER CODE**



# Example

#### IN1S-6-M-B07C-1-4-D-000

Melt pressure transducer without filling, 4...20mA output, 6-pin connector, 1/2-20 UNF threading, 700 bar pressure range, 0.5% precision level, 153 mm (6") rigid stem, 457 mm (18") flexible stem.

Sensors are manufactured in compliance with:

- EMC compatibility directive
- RoHS directive

Electrical installation requirements and Conformity certificate are available on our web site: www.gefran.com

GEFRAN reserves the right to make any kind of design or functional modification at any moment without prior notice



#### **GEFRAN** spa

via Sebina, 74 25050 PROVAGLIO D'ISEO (BS) - ITALIA tel. 0309888.1 - fax. 0309839063 Internet: http://www.gefran.com